# **BERTAZZONI DESIGN SERIES** 36" SEGMENTED COOKTOPS



PM36 1 IG X



Bertazzoni sets the new standard in surface cooking flexibility with its new Design Series Segmented cooktops. Housed in a sleek and sophisticated low-profile stainless steel frame, these new 36" cooktops are available in six combinations of gas, electric griddle and induction to perfectly match your own style of cooking. Combine a segmented cooktop with Bertazzoni Design Series or Professional Series wall ovens for a perfectly integrated kitchen, or upgrade your existing cooktop and elevate your surface cooking to the ultimate level.

## BRASS POWER BURNER



Bertazzoni's exclusive dual power burner in cast brass delivers highefficiency performance from delicately low simmer to full power (750-18,000 BTUs) with best-in-class heat-up time.

### TEPPAN-YAKI GRIDDLE



Sear or cook food directly on the 1300W electric steel griddle. Healthy cooking, no pans to clean – so simple!



## DUAL ZONE INDUCTION



Boil water in seconds and cook without surface heat thanks to induction technology. Available in combination with gas and griddle segments or in a 5 heating zone induction-only model.

#### THE INTEGRATED KITCHEN

#### **BERTAZZONI DESIGN SERIES** 36" COOKTOP 5 GAS BURNERS

#### **BERTAZZONI DESIGN SERIES**

36" COOKTOP 5 GAS BURNERS

#### **BERTAZZONI DESIGN SERIES** 36" COOKTOP 3 GAS BURNERS + ELECTRIC GRIDDLE

Cooktop 36" PM36 5 00 X 5 burners

Cooktop 36"				
PM36 3 0G X				
3 burners + griddle				

Dimensions	Outer Dim.	Cut-out Dim.	Outer Dim.	Cut-out Dim.	Outer Dim.	Cut-out Dim.	
Width	35"	331/2"	35"	331⁄2"	35"	331/2"	
Height	1/4"	31/2"	1/4"	31/2"	1/4"	31/2"	
Depth	201/2"	195⁄8"	201/2"	19 1/8"	201/2"	19 1/8"	

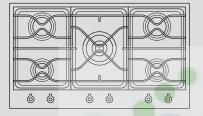
Cooktop 36" PM36 5 S0 X

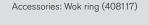
5 burners

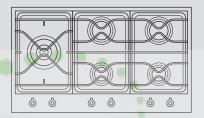
#### Technical specification

Brass Burner	5	5	3			
Dual power burner	750-18000 Btu/h	750-18000 Btu/h	750-18000 Btu/h			
Rapid	750-11000 Btu/h	750-11000 Btu/h	750-11000 Btu/h			
Semi-rapid	750-6200 Btu/h	750-6200 Btu/h	750-6200 Btu/h			
Griddle power	n/a	n/a	1300 W			
Electrical Requirements	120V 60Hz	120V 60Hz	120V 60Hz			
Total AMP max	1	1	12			
Certification	CSA	CSA	CSA			
Warranty	2 years parts and labor	2 years parts and labor	2 years parts and labor			

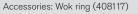
Accessories: Wok ring (408117)

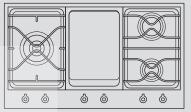






2 INDUCTION ZONES + GRIDDLE





**BERTAZZONI DESIGN SERIES** 36" COOKTOP 3 GAS BURNERS + **2 INDUCTION ZONES** 

our

#### BERTAZZONI **DESIGN SERIES** 36" COOKTOP 1 GAS BURNER +

#### BERTAZZONI **DESIGN SERIES**

2 years parts and labor

**36" COOKTOP 5 INDUCTION ZONES** 

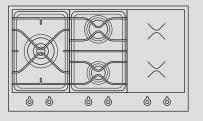
Cooktop 36 Cooktop 36" Cooktop 36" PM36 0 IG X PM36 3 10 X PM36 1 IG X 3 burners + 2 induction zones Dimensions Outer Dim. Cut-out Outer Dim. Cut-out Dim Outer Dim Cut-out Dim. Dim. 35 331 35 331/3 35" 331/2" 1/4" 51/2" 1/4" 51/2 Height Depth 201/2 19%" 201/2 19 % 201/2 19% **Technical specification** Brass Burner 750-18000 Btu/h 750-18000 Btu/h Dual power burner 750-11000 Btu/h n/a Rapid 750-6200 Btu/h Semi-rapid n/a 1300 W n/a Griddle power n/a 208-240V 120V 60Hz 208-240V 120V 60Hz 208-240V 60Hz Electrical Requirements 15 50 Total AMP max 30 CSA CSA Certification CSA

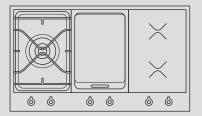
Accessories: Wok ring (408117)

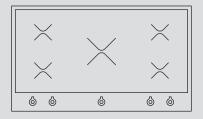
2 years parts and labor

Accessories: Wok ring (408117)

2 years parts and labor







Width

Warranty