





### FEATURES & BENEFITS

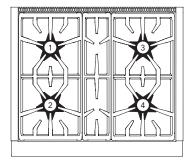
- ★ Exclusive, Star<sup>®</sup> Burner—most even heating, unsurpassed flame coverage
- ★ ExtraLow<sup>®</sup> feature provides a wide range of temperature control, perfect for simmering delicate sauces
- ★ 2 ExtraLow<sup>®</sup> burners for simmering, melting, or holding long durations
- $\bigstar$  QuickClean Base<sup>®</sup> designed for easy surface cleaning
  - Convection Bake offers precise multi-level baking results

#### TECHNICAL DETAILS

Circuit Breaker	15 A	
Volts	120 V, 60Hz	
Energy Source	Gas	
Plug Type USA	120V - 3 Prong	
Power Cord Length	65" (1,651mm)	
Gas Supply	3/4"	
WARRANTY		
Limited Warranty, Entire Appliance, Parts and Labor	2 Year	

SEE PAGE 2 FOR INCLUDED AND OPTIONAL ACCESSORIES

## RANGETOP



Total number of cooktop Burners	4
1 – Power of Back Left Burner BTU	15,000 and XLO
2 – Power of Front Left Burner BTU	18,000 and XLO
3 – Power of Back Right Burner BTU	15,000
4 – Power of Front Right Burner BTU	18,000
OVEN	
Oven Capacity	4.6 cu. ft.
Cooking Modes	

Bake, Convection Bake, Roast, Broil, Extended Bake

Sabbath	Yes (as Extended Bake – Knob Control)
Self Clean	No
Telescopic Rack(s)	1
Interior Lights	2
Bake Power	20,500 BTU
Broil Power	17,500 BTU
Home Connect™ (Wi-Fi Enabled)	No
Cavity Interior Dimensions (HxWxD)	16 <b>1/2</b> " x 26" x 18 <b>5/8</b> "
Cavity Usable Dimensions (HxWxD)	11 1/4" x 22 3/8" x 16 3/4"
DIMENSIONS & WEIGHT	
Overall Appliance Dimensions (HxWxD)	35 <b>3/4</b> " – 36 <b>3/4</b> " × 29 <b>15/16</b> " × 24 <b>5/8</b> "
Required Cutout Size (HxWxD)	35 <b>3/4</b> " – 36 <b>3/4</b> " × 30" × 24"
Net Weight	368 lbs.



### ACCESSORIES (INCLUDED)

1 Telescopic Rack, 2 Standard Racks, 1 Lg. Broil Pan, Island Trim

### ACCESSORIES (OPTIONAL)



PWOKRINGHC Wok Ring



PAGRIDDLE Professional Griddle, Sits on Top of Grates Over



PARKB3XHY Metallic Blue Knob Kit

### PAALTKITHW

High Altitude Kit, Natural Gas Pro Harmony Ranges, 5,400 ft. to 10,200 ft.

2 Star Burners, High-Release Coating

#### Contact Customer Support

High Altitude Kit, Gas or Dual-Fuel Pro Harmony Ranges Connected to LP Gas, 10,000 ft. to 10,200 ft.



PA12CHPBLK Chopping Block / Cutting Board

PA30WLBH Pro Harmony 7" Low Backguard\*

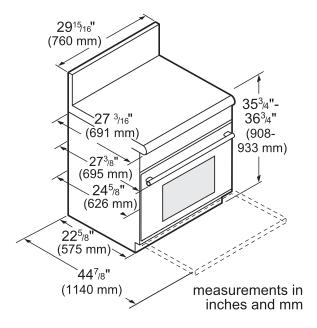
#### PALPKITGW

LP Conversion Kit, Pro Harmony Gas Models with 4 and 6 Burners

\*Models PCG305xx, PRD305xx, PRD606xx, PRG305xx, PRG304xx and PRD304xx are suitable for 0" rear clearance to combustible surfaces. All other models: when using the included Island Trim a minimum 6" (152 mm) rear clearance is required to a combustible surface. When installing against a combustible surface, a Thermador® Low Backguard is required for a 0" rear clearance to the combustible surface. A Thermador Low Backguard must be purchased separately. A rear clearance to a surface covered in a noncombustible material (metal, ceramic tile, brick, marble, or stone) is 0" when using the included Island Trim. Clearances of less than 6" (152 mm) should be approved by the local codes and/or by the local authority having jurisdiction. Clearances from non-combustible materials are not part of the ANSI Z21.1 scope and are not certified by CSA.

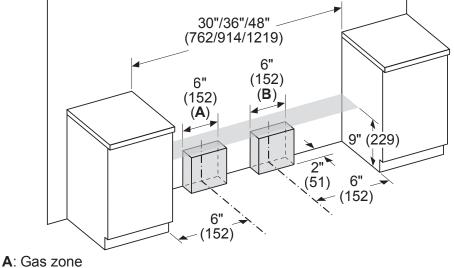


### **30-INCH RANGE DIMENSIONS**



### **30-INCH RANGE CUTOUT DIMENSIONS**

measurements in inches (mm)

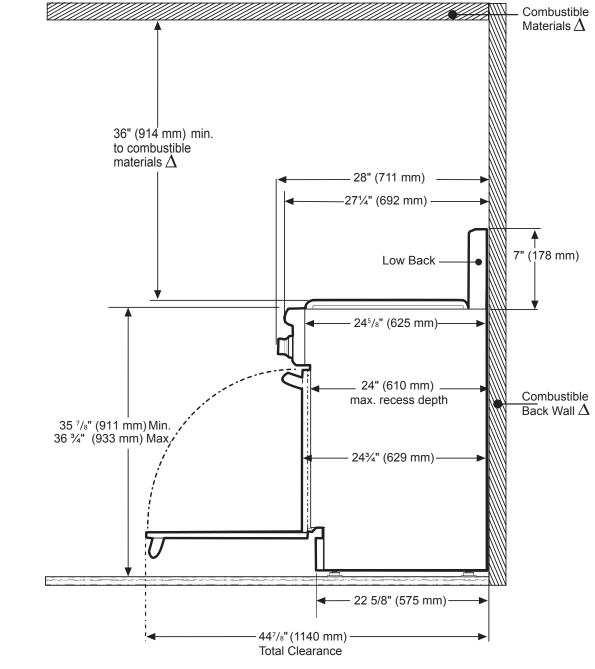


B: Electric zone



#### 30-INCH RANGE DIMENSIONS AND CLEARANCE REQUIREMENTS WITH "LOW BACK"

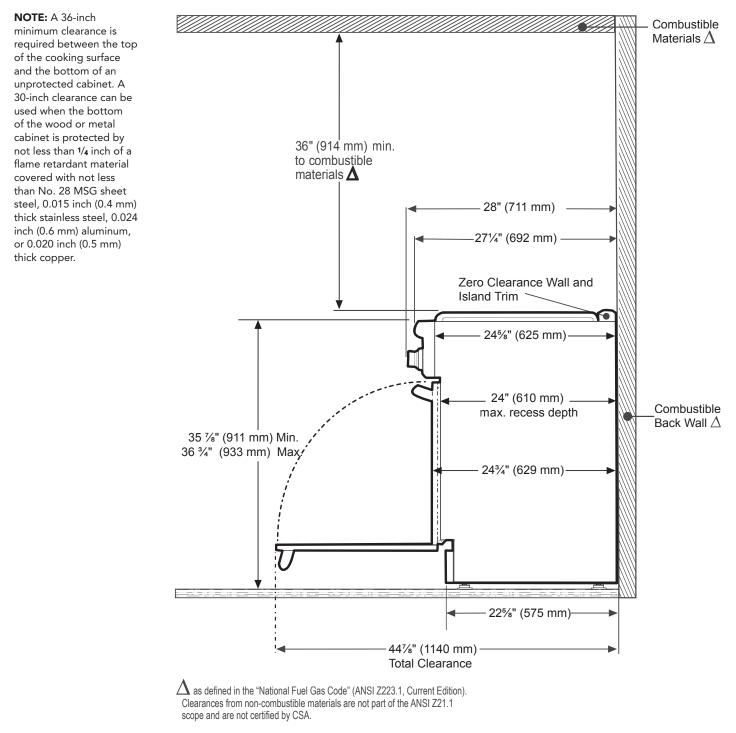
NOTE: A 36-inch minimum clearance is required between the top of the cooking surface and the bottom of an unprotected cabinet. A 30-inch clearance can be used when the bottom of the wood or metal cabinet is protected by not less than 1/4 inch of a flame retardant material covered with not less than No. 28 MSG sheet steel, 0.015 inch (0.4 mm) thick stainless steel, 0.024 inch (0.6 mm) aluminum, or 0.020 inch (0.5 mm) thick copper.



 $\Delta$  As defined in the "National Fuel Gas Code" (ANSI Z223.1, Current Edition). Clearances from non-combustible materials are not part of the ANSI Z21.1 scope and are not certified by CSA.



#### 30-INCH RANGE DIMENSIONS AND CLEARANCE REQUIREMENTS WITH "FLUSH ISLAND TRIM"



These warranties give you specific legal rights and you may have other rights that vary from state to state. Limited warranty from date of purchase. For complete warranty details, refer to your Use & Care manual, or ask your dealer.

Specifications are for planning purposes only. Refer to installation instructions and consult your countertop supplier prior to making counter opening. Consult with a heating and ventilation engineer for your specific ventilation requirements. For the most detailed information, refer to installation instructions accompanying product or write to Thermador indicating the model number. Specifications are correct at time of printing. Thermador reserves the right to change product specifications or design without notice. Some models are certified for use in Canada. Thermador is not responsible for products that are transported from the U.S. for use in Canada.

1 800 735 4328 | USA THERMADOR.COM | CANADA THERMADOR.CA | ©2020 BSH HOME APPLIANCES CORPORATION. ALL RIGHTS RESERVED.